

Acme Sanitary Ware Co. Ltd.

1/F, Acme Building, 22-28 Nanking Street, Kowloon, Hong Kong Tel: 2388 7171 Fax: 2710 8012 Email: acme@acmesanitary.com.hk Website: www.acmesanitary.com.hk

PROJECT	REF	REV	ITEM CODE	
LOCATION	DATE		PAGE	

SANITARY WARE SPECIFICATION SHEET

MATERIALS:	<u> </u>
Website	www.acmesanitary.com.hk
E-mail	acme@acmesanitary.com.hk
Contact Tel/Fax	(852) 2388-7171 / (852) 2710-8012
	Mr. Eric Wong/ Mr. Don Yuen
Supplier	Acme Sanitary Ware Co. Ltd
Cumulian	A ama Canitam: Wana Ca I td
Manufacturer	Bobrick Washroom Equipment Inc. (USA)
Material/ Finish	Stainless Steel / Satin Finish
Widdei	D -033
Model	B-635
Dimensions	L190 x W64 x H228 mm
	mounted mobile device holder in satin finish
Item Descriptions	Bobrick (USA) "Klutch" Stainless steel wall-

MATERIALS:

Back Plate — Type 304, 14 gauge (2.0 mm) stainless steel with satin finish, equipped with two stainless steel 1/4", threaded studs and two glued rubber bands.

Formed Plate — Type 304, 14 gauge (2.0 mm) stainless steel with satin finish.

Cradle — Type 304, 16 gauge (1.2 mm) stainless steel with satin finish, two glued rubber bands on the inside and two glued rubber dots on the outside.

Hook — Type 304, 16 gauge (1.2 mm) sheet metal flange, stainless steel satin finish with stainless steel set screws, Front Plate, 11 gauge (3.0mm) stainless steel satin finish.

Torsion Springs — Type 302, .024 wire diameter (0.6mm) stainless steel passivated.

Tubes — 1/2" aluminum threaded rod.

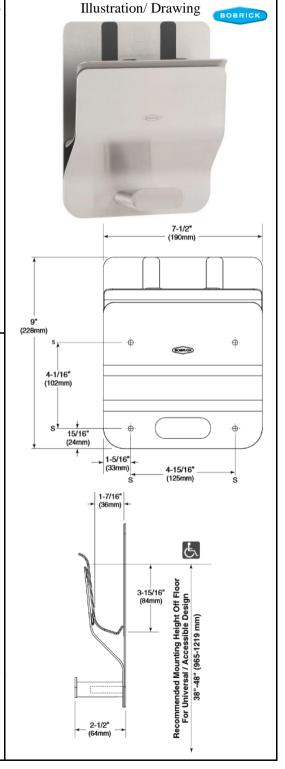
INSTALLATION:

Secure back plate to wall with sheet metal screws at points indicated by an S. For plaster or dry wall construction, provide concealed backing to comply with local building codes, then secure with sheet metal screws. For other wall surfaces, provide fi ber plugs or expansion shields for use with sheet metal screws provided. For partitions with particle boards or other solid core provide through-bolts, nuts and washers. If two units are installed back-to-back, provide threaded sleeves and machine screws for the full thickness of partition.

SPECIFICATION:

Wall mounted mobile device holder dimensions: 7-1/2" (190mm) W x 9" (228mm) H x 2-3/8" (64mm) D.

Wall mounted mobile device holder shall have a type 304 stainless steel front with satin finish. Back plate shall be type 304 stainless steel. Inside holder and hook shall be 304 stainless steel. Back plate shall mount onto wall with stainless steel, sheet metal screws. Front plate including cradle shall be mounted onto back plate and secured in place with threaded tubes. Front hook shall be installed onto threaded tubes and secured with set screws for theft resistance. Glued rubber bands at back plate and cradle prevent the laptop or other devices against unintended slide out of the article.



Note: YouTube https://www.youtube.com/watch?v=S0I6lKtKviU



Acme Sanitary Ware Co. Ltd.

1/F, Acme Building, 22-28 Nanking Street, Kowloon, Hong Kong Tel: 2388 7171 Fax: 2710 8012 Email: acme@acmesanitary.com.hk Since 1949 Website: www.acmesanitary.com.hk

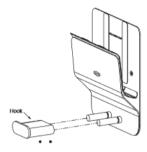
PROJECT	REF	REV	ITEM CODE	
LOCATION	DATE		PAGE	

SANITARY WARE SPECIFICATION SHEET

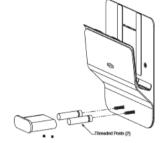
INSTRUCTIONS FOR INSTALLATION **Bobrick KLUTCH B-635 MOBILE DEVICE HOLDER**



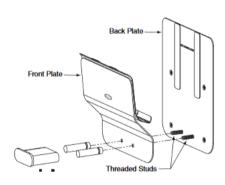
1. Removing set screws located at the bottom of the hook assembly using Allen wrench (not provided).



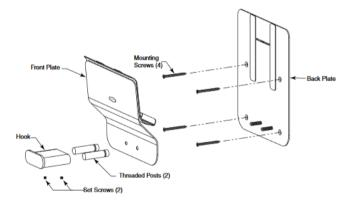
2. Loosen hook.



3. Remove threaded posts by hand.



4. Remove Front-Plate from Back-Plate by pulling the Front-Plate off the threaded



5. Mount unit against the wall at screw hole locations and secure the item by using #8 sheet metal mounting screws (not furnished), length of screw depends on wall-depth (partition-wall to masonry).

Finalize installation and replace the front-plate, threaded posts and hook (including set screws) by proceeding back in reverse direction from 4. to 1.







Note: YouTube https://www.youtube.com/watch?v=S0I6lKtKviU